

INFORMATION SESSION

FY24 "How to Apply" for Independent Artists & Organizations

Tuesday, August 15

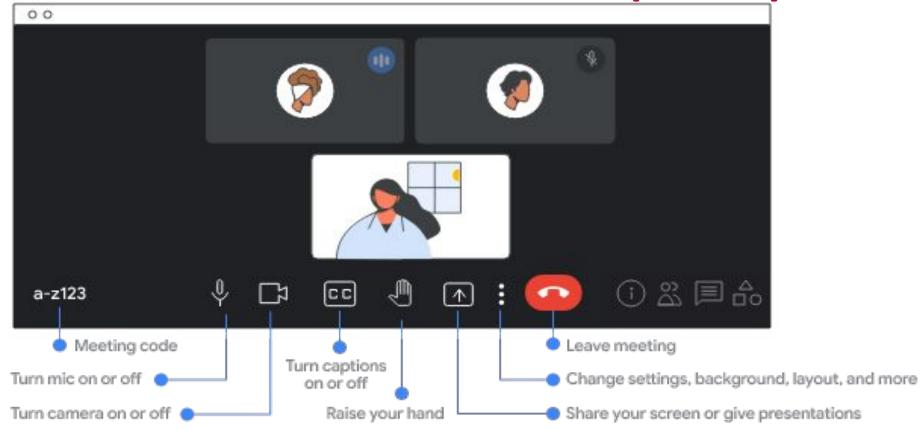
Presented by:

Emily Sollenberger & Laura Weiss Program Directors, Arts Services



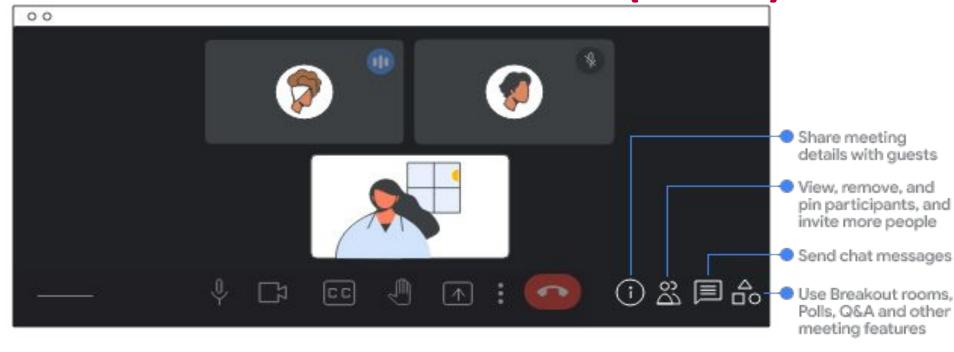


Reference Shot of Features (1 of 2)





Reference Shot of Features (2 of 2)





Land Acknowledgement Statement

We acknowledge the lands and waters now known as Maryland are the home of its first peoples: the Accohannock Indian Tribe, Assateague People's Tribe, Cedarville Band of Piscataway Indians, Choptico Band of Indians, Lenape Tribe, Nanticoke Tribe, Nause-Waiwash Band of Indians, Piscataway Conoy Tribe, Piscataway Indian Nation, Pocomoke Indian Nation, Susquehannock Indians, Youghiogheny River Band of Shawnee, and tribes in the Chesapeake watershed who have seemingly vanished since the coming of colonialism. We acknowledge that this land is now home to other tribal peoples living here in diaspora. We acknowledge the forced removal of many from the lands and waterways that nurtured them as kin. We acknowledge the degradation that continues to be wrought on the land and waters in pursuit of resources. We acknowledge the right of the land and waterways to heal so that they can continue to provide food and medicine for all. We acknowledge that it is our collective obligation to pursue policies and practices that respect the land and waters so that our reciprocal relationship with them can be fully restored.



Equity and Justice Statement

The arts celebrate our state's diversity, connect our shared humanity, and transform individuals and communities. The Maryland State Arts Council (MSAC) and its supporting collaborators are committed to advancing and modeling equity, diversity, accessibility, and inclusion in all aspects of our organizations and across communities of our state.

MSAC and its grantees are committed to embracing equity and non-discrimination regardless of race, religious creed, color, age, gender expression, sexual orientation, class, language, and/or ability.



Vision

The Maryland State Arts Council plays an essential role ensuring every person has access to the transformative power of the arts.

Mission

Maryland State Arts Council advances the arts in our state by providing leadership that champions creative expression, diverse programming, equitable access, lifelong learning, and the arts as a celebrated contributor to the quality of life for all the people of Maryland.



- **Goal 1. Increase Participation:** Broaden MSAC's constituency, providing avenues designed to increase pathways to engagement
- **Goal 2. Provide Intentional Support:** Embrace thoughtful and targeted approaches to serving known and yet to be known MSAC constituents
- **Goal 3. Build Capacity:** Work strategically to further build organizational and governance capacity to ensure that MSAC is capable of vigorously delivering on its mission
- **Goal 4. Leverage Connections:** Further enhance current relationships and involve additional partners, collaborators, and constituents who will benefit from and advance the work of MSAC
- **Goal 5. Bolster Maryland Arts:** Showcase the high caliber, diverse and relevant work of Maryland's artists and arts organizations; their contributions to community vitality and MSAC's role as a catalyst



Creative Meeting Actions

Celebrate being in the space with other creative people.

Engage with everyone's presence as a gift.

Acknowledge that together we know a lot.

Enter the conversation with curiosity and inquiry.

Share your idea and trust that it will be heard.

Use "I" statements.

Focus your language on the task at hand.

Hold one another accountable with care.

Apply "Yes, and!" - "I hear your idea and I'm going to add to it!"


Balance speaking and listening.



Ways to Get Involved

MSAC relies on a diverse array of constituents from across the state to give input in a variety of ways.

- Panelists evaluate applications
- Editors give input on program policies
- Schedule of public calls and details at msac.org/about/ways-get-involved
- Apply in SmartSimple
- Training and support
- Compensation provided for service





Today's Agenda

- Review of PD at MSAC
- PD Grant Program & Guidelines
- PD Grant Application
 - Helpful Hints for Applications
- Monthly review process
- Smart Simple grant platform
- Q&A



Image: Maryland Arts Summit, 2019

(University of Maryland Baltimore County)



Professional Development Overview

Purpose of program:

- Respond to the needs of the Maryland arts sector with an array of Professional Development opportunities.
- Two different opportunities within the Professional Development:
 - Gatherings and online offerings open to the public (MSAC providing opportunities to the sector)
 - Professional Development Opportunity Grant program (Organizations/Artists apply to opportunities for them)



MSAC Professional Development

Follow MSAC's Eventbrite page for updates about free professional development opportunities

- Topic-specific sessions on Financial Management, Legal Advice, Marketing Strategies, Strategic Planning, Board Engagement, and more.
- Coffee with the Council
- Creative Conversations
- Regional Office Hours
- Maryland Arts Summit (visit mdarts.org)



Propose a topic by emailing msac.commerce@maryland.gov
Sign up for our mailing list at tinyurl.com/MSACMailingList



Professional Development Opportunity Grant



Opportunities for Organizations & Artists

Professional Development Opportunity Grant program encourages and supports relevant professional development opportunities for artists and arts organizations throughout Maryland.

- Embracing growth, learning, and discovery
- Grants available for up to \$2,000
- Grant applications are accepted on a rolling basis and reviewed monthly
- Awarded one grant per fiscal year



PD Grant - Who Can Apply?

- Independent Artists
 - Individual (or collective) professional development opportunities that are relevant to the artist's objectives to create work that is publicly accessible
 - Applicants must be Maryland residents and must be 18 years of age or older
 - The applicant may not be enrolled in any high school, undergraduate or graduate degree program.



PD Grant - Who Can Apply?

- Nonprofit Arts Organizations/Arts Programs
 - Professional Development opportunities in alignment with the organization's needs to better produce or present arts programs, services or projects that are relevant to its community and accessible to the public.
 - County Arts Councils and Arts & Entertainment District entities are eligible to apply.
 - 501c3 Nonprofit organizations, unit of Government, Colleges/Universities



PD Grant - What can it support?

- Examples of eligible professional development opportunities include (but aren't limited to!):
 - Conferences
 - Workshops
 - Classes (non-credit)
 - Residencies
 - Hiring a consultant to learn a skill/topic/etc. For example:
 - Strategic Planning
 - EDI Efforts
- The experience must have a learning/growth component to it that addresses your artistic goals/objectives



PD Grant - What can it support?

- The grant can support expenses related to the PD opportunity such as
 - Registration fees
 - Consultant fees
 - Travel (transportation, hotel, etc.)
 - Materials/supplies (associated with the experience),
 - Space/venue/equipment rental (associated with the experience)
- Check with Emily/Laura if you have questions about eligibility



PD Grant - What can't it support?

- Re-granting; activities that are principally recreational, therapeutic, or rehabilitative; travel outside Maryland to present or produce arts; projects chiefly for classroom use or in school activities; activities not open to the general public; scholarships awarded by the applicant organization for its own activities.
- Day-to-day expenses associated with the running of a for-profit business, including but not limited to LLC, C-Corp, S-Corp, etc.
- Capital improvements or purchases of permanent equipment, Acquisition of capital assets
- Contributions to any political party, organization, or action committee; Activities in connection with any political campaign or referendum; Lobbying activities



Professional Development Opportunity Grant Application Questions and Rubric



PD Grant - Application

1. <u>Independent Artists:</u> Describe the selected Professional Development opportunity you will participate in (including location, date, length, format, etc.). Provide details explaining your artistic practice, how the selected opportunity will address identified goals or areas of growth for yourself as an artist, and how what is learned will enhance your ability to better serve the public.

Organizations: Describe the selected Professional Development opportunity you or others from your

organization will participate in (including location, date, length, format, who will participate, etc.). Provide details explaining your organization's mission and primary focus, how the selected opportunity will address identified goals or areas of growth for the organization, and how what is learned will enhance the organization's ability to better serve the public.

An Excellent to Outstanding response includes a clear, specific, and thorough explanation of the proposed professional development opportunity with detailed evidence of artistic and/or creative growth and future community relevance.



PD Grant - Application (Overview)

Helpful Hints!

Describe the activity with specific details of WHO, WHAT, WHEN, WHERE, and WHY within your first narrative

Approach your application as if the reader has no idea what you're proposing! Give them the full picture of who you are as an artist/organization, what your goals are, and how the opportunity will assist in achieving those goals.

A useful exercise is having a trusted friend/family member/colleague/etc who knows nothing about your proposal read your draft application and have them "poke holes" in it - fill in the blanks where they were unclear before submitting



PD Grant - Application

- 2. Provide a detailed timeline/schedule describing:
 - A. participation in the selected opportunity and,
 - B. when you plan to share or implement what was learned through the experience. In your response consider how the timeline and schedule connects to goals/benchmarks you have determined.

An Excellent to Outstanding response includes clear, specific and realistic timeline demonstrating participation in and plan for use/dissemination of professional development opportunity with thorough descriptions of both phases.



PD Grant - Application (Timeline)

Helpful Hints!

Include a full timeline/schedule of the entirety of the activities from beginning to end

Consider a daily, weekly (or other time increment) listing with specific dates/timeframes that share all steps and activities of the opportunity. In particular, include detailed activities of what to expect during the specific learning opportunity.



PD Grant - Application

3. Explain why you selected this experience and the process for selecting this specific professional development opportunity. In your response, address the history of success of the opportunity selected and its ability to strengthen your identified area(s) of growth.

An Excellent to Outstanding response includes how the selection of professional development source directly connects to the identified professional development need(s) and has a history of success in the identified area(s) for growth.



Creativity Grant - Application (History of Success)

Helpful Hints!

Include more about the PD opportunity and why you selected them. Why this opportunity over something else that may be similar?

Consider how you know this will be the best fit for learning for you and your goals.

Include how they are successful – referrals? Instructors top of field?



PD Grant - Application

4. Provide an overall budget for the Professional Development opportunity you are participating in. In your response, include details for all anticipated expenses for the opportunity, source(s) of funding beyond the MSAC request, and how MSAC funds will be used.

An Excellent to Outstanding response includes that the proposed PD-specific financial information indicates realistic expenses for the professional development experience.



PD Grant - Application (Budget)

Helpful Hints!

Include a clear list that shows specific line items for all planned income and expenses - and a description to how you got to the total.

(ie - Conference Fee = \$750: includes fees for instructors, materials, 2 meals/day, etc.)

The response must be within the context of the narrative; attachments of other budgets/financials will not be considered



PD Grant - Application

Attachments include w-9, Electronic Signature

The full application & scoring rubric can be found on msac.org

FY24 Professional Development Opportunity Grant Application Scoring Rubric

Independent Artists: Describe the selected Professional Development opportunity you will participate in (including location, date, length, format, etc.). Provide details explaining your artistic practice, how the selected opportunity will address identified goals or areas of growth for yourself as an artist, and how what is learned will enhance your ability to better serve the public.

Organizations: Describe the selected Professional Development opportunity you or others from your organization will participate in (including location, date, length, format, who will participate, etc.). Provide details explaining your organization's mission and primary focus, how the selected opportunity will address identified goals or areas of growth for the organization, and how what is learned will enhance the organization's ability to better serve the public.

Clear, specific, and thorough explanation of the proposed professional development opportunity with detailed evidence

Clear explanation of the proposed professional development opportunity with some evidence of artistic and/or creative growth and artistic and/or creative growth and

An overview of the proposed professional development opportunity with little evidence of Unclear explanation of the proposed professional development opportunity with no evidence of artistic and/or creative



PD Grant - Grant Amount

- Available up to \$2,000
- One grant per fiscal year (July 1 June 30)
- PD Grants are an "all or none" grant
 - If awarded, you will receive the requested amount
 - We do not offer a percentage or portion of requested amount
- Applications are reviewed and scored by MSAC staff



Monthly Application Review Process - NEW!

Applications are accepted on a rolling basis, reviewed and awarded monthly.

PD Grant applications submitted by the last day of the month will be reviewed in the following month, with notifications to follow early the following month

For example: Applications received in August (8/1-8/31) will be reviewed in September; notifications will be sent by early October.



Notifications

If you're awarded - congratulations!

- You're only eligible for one PD Grant per fiscal year
 - Once awarded an FY24 PD Grant, you are not eligible to apply again until the FY25 cycle opens
- You must sign and return your Grant Agreement Form via Smart Simple
- Payment takes approximately 6-8 weeks from the date of receipt of a fully execute Grant Agreement Form



Notifications

Final Reports

- Applications submitted between June 2023 and December 2023 will have a Final Report deadline of August 15, 2024. Applications submitted between January 2024 and April 2024 will have a Final Report deadline of December 31, 2024
- Grantee agrees to spend or obligate all funds by their assigned
 Final Report date. This means that the funds are expended,
 encumbered, or otherwise legally committed to be used, such that
 returning the unspent funds would cause the grantee legal harm.



Notifications

If you're not awarded - try again!

- This is a very popular and competitive program don't give up!
- Program Directors can gather feedback from the panelists who reviewed your application, and send their feedback and recommendations, which are connected to the review criteria
 - To request this, complete the link sent in your Decline notification email



PD Grant - FAQs

My Professional Development Opportunity takes place outside of Maryland, am I still eligible to apply?

Yes, the professional development opportunity can take place outside the state and cover travel expenses, while in alignment with the review criteria.

I'm interested in facilitating my own Professional Development offerings to other people, is that eligible?

No, hosting your own professional development offerings for others would be a better fit for a Project-based Creativity Grant. Professional Development is to support the learning and growth of the applicant.



PD Grant - FAQs

My organization receives GFO or Creativity general operating support from MSAC. Can I apply for a Professional Development Grant?

Yes! An organization can receive both general operating support and a PD Grant in the same fiscal year.

I'm eligible and applying to the Creativity Grant, can I also apply for the Professional Development Grant in the same month?

Yes! You can apply and receive both types of grants in the same fiscal year — and the same month. Each grant program has different goals and purposes to support different needs.



PD Grant - FAQs

I would like to apply for lessons/classes/etc with a private instructor - is this eligible?

Possibly - but check with Emily/Laura first! Professional Development opportunities must have *a public, established practice* of working with artists and/or arts organizations OR *be approved by the MSAC Program Directors*.

My PD opportunity is already complete. Can I submit for reimbursement of expenses?

No - we cannot reimburse for previously completed projects. You must submit an application before the PD activities take place to be considered eligible.



PD Grant - FAQs

How can I share work samples/letters of support/reviews/etc.?

External documents are not considered as part of the review of the PD Grant application. We only review the narrative questions per the scoring criteria. Do not include important information in links or other documents, as they will not be considered.

I want to hire a consultant for my organization to [update our website, write our annual appeal, etc.] - is this eligible?

There must be a clear learning opportunity associated with your work with the consultant. If you're just hiring them to do the work, then it wouldn't be eligible.



PD Grant - FAQs

I am an arts teacher/professor and I want to apply to attend a education-based conference - is this eligible?

The PD Grant is intended to support your work as an artist. If the primary focus of the PD opportunity is to support your work as a classroom teacher/professor (and not as an independent artist), the experience is likely ineligible, and may be supported through your school, local department of education, etc. Talk to staff to discuss specifics!

I've been invited to run a sales booth or present at a conference - can the PD Grant support these conference-related expenses?

If you are also participating in the conference as a conference-goer, then you can apply and focus on your participation at the conference and learning opportunities connected. If you are only presenting/selling and not otherwise participating in the conference, you would not be eligible for a PD grant. The grant cannot strictly support your presentation/promotion/sales of your work.



Helpful Hint - Apply early!

While you are eligible to apply any time for the PD Grant, we encourage you to apply early, whenever possible.

Payment is processed outside of the MSAC offices. If awarded, payment will take approximately 6-8 weeks to be received. Take this into consideration when determining when to apply.



Helpful Hint - Application Draft Feedback

Before submitting your application, Emily/Laura are available to review and/or meet about your application and offer feedback on your draft.

Email your Program Director to request feedback on your draft. Allow for up <u>at least 15 business days</u> to receive written feedback. At certain times throughout the year, it could take longer.



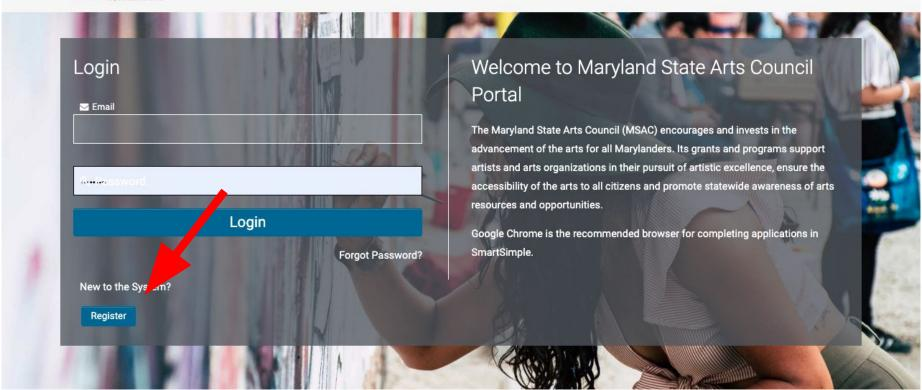
Smart Simple

All applications must be submitted through Smart Simple (marylandarts.smartsimple.com)

As an applicant, you will need to register with Smart Simple to apply.

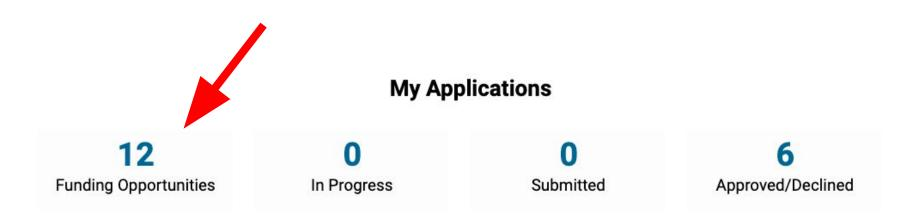






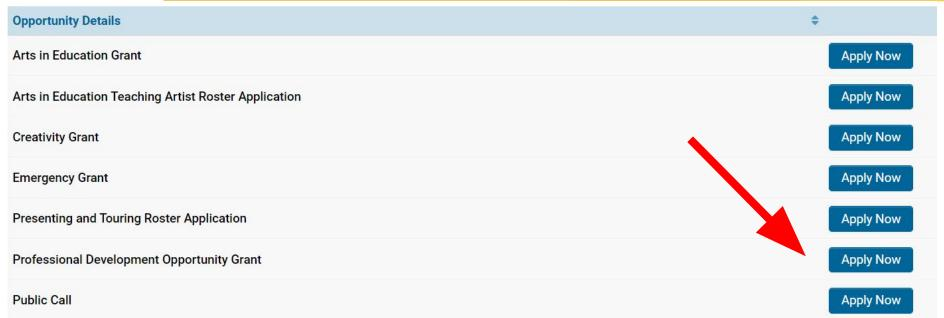
Go to marylandarts.smartsimple.com to register and/or log-in





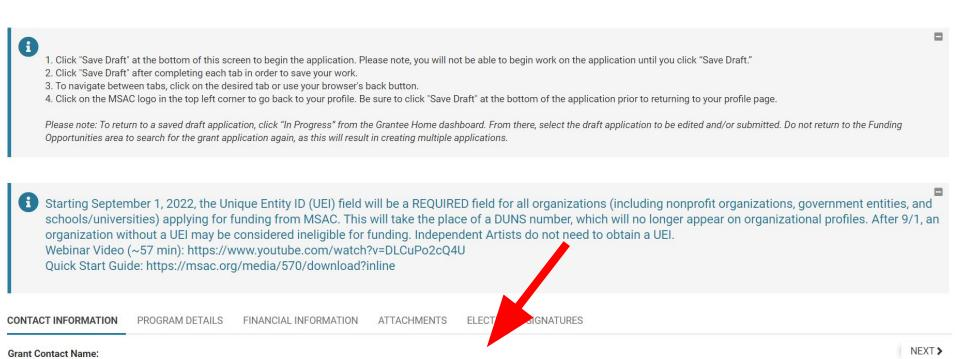
Click on "Funding Opportunities" on your Smart Simple dashboard





Click the "Apply Now" button to open the application





Save Draft

Submit

You have to click "Save Draft" to begin any application!



Questions

We are here to help!

Emily: emily.sollenberger@maryland.gov

Laura: laura: laura.weiss@maryland.gov



Thank You!



To learn about similar topics, news & to keep in touch, please join our mailing list at tinyurl.com/MSACsMailingList